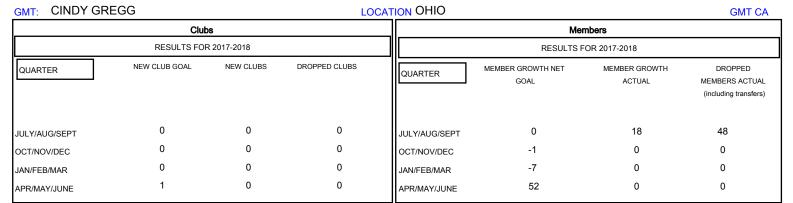
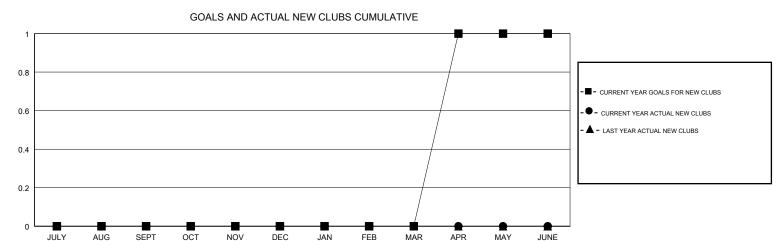


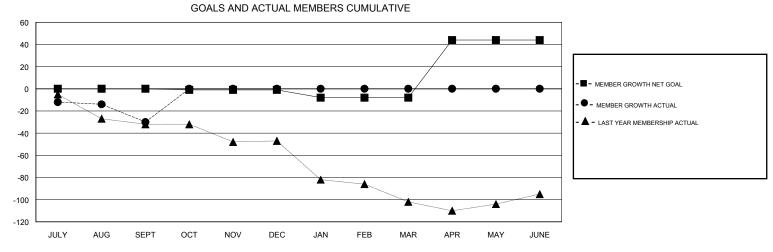
MONTHLY MEMBERSHIP PROGRESS REPORT

District 13 OH4

Results as of: 09/30/2017







DROPPED CLUBS: 0		10 CLUBS OF 61 ADDED 1 OR MORE NEW MEMBERS	GENDER DISTRIBUTION MALE 1,109 (69.10%) FEMALE 496 (30.90%)	
DROPPED MEMBERS			Women Percentage Fiscal Year Goal: 31%	
DECEASED	7	CLICK HERE FOR CUMULATIVE	TOTAL FAMILY UNIT MEMBERS 2	280
CLUB CANCELLED	0	MEMBERSHIP DATA		143
OTHER	41		FAMILY MEMBERS PAYING HALF DUES	143
TOTAL	48			